
FOSTER YOUTH

EDUCATIONAL X PLANNING GUIDE



Community Colleges train 70% of California nurses and 80% of our state's firefighters, law enforcement personnel, and emergency medical technicians.



More than half of California's teachers are CSU graduates.



More UC academic programs are consistently rated among the top 10 nationally than any other public or private university.



On average, a person with a 2-year associate's degree earns \$6,500 more every year than a person with only a high school diploma. With a 4-year bachelor's degree, the difference rises to \$22,000 more per year.



College can be the ticket to a fulfilling life and a great career. It dramatically increases career options and college graduates earn substantially more money throughout their lifetimes. And the sooner you start preparing, the more college options you will have.

This guide is designed to help you chart your course to the college that is right for your interests and career goals. It will also direct you to the support and resources available for foster youth scholars that can help you turn your dreams into degrees.

PART 1

College Pathways presents the options available for higher education.

PART 2

College Preparation
Guidelines provides details
that you can use to create an
education plan from middle
school through high school to
help you advance to the college
of your choice.

PART 3

Resources for Foster Youth describes some of the help available to assist you every step of the way.

More than half of all CSU graduates were community college transfer students.

California offers a variety of affordable college options in every corner of the state, and many of them have specific programs to support foster youth scholars.

There are three segments of public higher education in California—the California Community Colleges (CCC) system, the California State University (CSU) system, and the University of California (UC) system. In addition, there are a wide range of private independent colleges.

Nearly one in three UC graduates transferred from a community college.



ALL COLLEGES FALL INTO TWO CATEGORIES:

SELECTIVE COLLEGES

UC, CSU, private colleges and universities

Require completion of "a-g" courses in high school, a minimum grade point average and test scores

4-year programs in a variety of fields leading to a bachelor's degree (e.g., BA or BS)

Higher tuition costs, however, financial aid may be available

Generally have onsite campus housing available



OPEN-ACCESS COLLEGES

California Community Colleges

Open to everyone

2-year or shorter programs in a variety of fields leading to an associate's degree (e.g., AA or AS), transfer to a 4-year university, and/or career certificates

Lower tuition costs, sometimes waived for low-income students

Generally do not have onsite campus housing (with a few exceptions)

Which path is right for you will depend on your interests, career goals, and educational background. This guide will help you get on—and stay on—the path that is right for you.

CALIFORNIA COMMUNITY COLLEGES (CCC) SYSTEM

Community colleges are
California's most accessible and
least expensive higher education
option. Most programs don't
require that you have a certain
grade point average (GPA)
and there are no tests to take
or essays to write in order
to be admitted. Community
colleges offer students training
and education in more than
175 different fields. With 113
campuses across the state, there's
guaranteed to be one near you.

- MOST ACCESSIBLE
- LEAST EXPENSIVE
- NO GPA MINIMUM
- NO ADMISSIONS TEST
- NO ESSAYS TO WRITE TO APPLY
- 2-YEAR ASSOCIATES
- PRIORITY TRANSFER
 ADMISSION TO
 CSU AND UC

At a community college you can:

- · obtain a 2-year associate's degree (e.g., AA or AS),
- · transfer to a 4-year university, or
- train for a particular career path through <u>Career Technical</u>
 <u>Education (CTE)</u>. Short-term certificate programs in a particular field (for example as a Medical Assistant, Auto Mechanic, Early Child Development Specialist, Landscape Designer, etc.) can quickly provide you with the skills and tools you need to find a job in your field of choice.

A select number of community colleges also offer 4-year bachelor's degrees in certain high-demand fields in the areas of health, science and technology.



CALIFORNIA STATE UNIVERSITY (CSU) SYSTEM

The CSU system includes 23 campuses across California and offers qualified students a path towards a 4-year bachelor's degree (e.g., BA or BS). Students who graduate

- 23 CAMPUSES
- 4-YEAR BACHELORS
- PRIORITY ADMISSION FROM CCC

from CSUs go on to work in some of California's most important jobs—from teaching and social work to health care and technology.

A California Community College student who has earned an Associate Degree for Transfer (ADT) will be granted priority admission to the CSU into a similar bachelor's degree program with a guarantee of junior standing as long as the student meets all admission requirements.



Beware!

In addition to the California Community Colleges, private vocational schools like those that

you may have seen advertised on television offer CTE programs, but typically at a much higher cost. Some of these schools may charge tens of thousands of dollars in tuition, leaving you owing as much as \$30,000 to \$60,000 even if you drop out before completing the program. Exercise extreme caution and discuss the pros and cons with an advisor, mentor or other adult whom you trust before choosing a privately based program.

UNIVERSITY OF CALIFORNIA (UC) SYSTEM

The University of California campuses offer 4-year degree programs in more than 150 disciplines, one of the broadest ranges of study of any university

- 150 DISCIPLINES
- 4-YEAR BACHELORS
- PRIORITY ADMISSION FROM CCC

in the world. Each year thousands of students enter as freshmen or as transfer students from community colleges. UC gives California Community College students first priority over other transfer applicants, and many campuses offer guaranteed admission for well-prepared transfer students.

The earlier you begin preparing for college the better. You'll have more options for schools to attend and you'll be better prepared for college-level work.

If you want to attend a CSU or UC campus, the selective admission process requires certain courses from 8th grade on known as the "a-g" course requirements (see pg 13). The following plan explains the steps to take each year to meet those requirements.

Depending on what grade you are in when you start your planning, some of these steps may not apply to you. If you have not met the requirements or timetable for attending a CSU or UC or are interested in a career path that does not require a 4-year degree, don't worry! You can enroll in a community college by following the steps outlined on this checklist for the 12th grade.

START WITH GETTING ORGANIZED:

- ☐ Start a binder to place all information related to college.
- ☐ Keep copies of test scores and/or write down dates of tests taken.
- ☐ Save your log-in name and passwords for online registration, etc.



Advising & Record-keeping

- ☐ Talk to your school counselor about courses that will prepare you for college and create an academic plan to take college preparatory courses. Check out "How to Get to College" at www.gotocalstate.com.
- ☐ Have your guardian(s) or other supportive adult in your life attend the education planning night at the middle school where local high school counselors present their programs and schedules.
- ☐ Start a binder to keep all information related to college.

 Keep copies of test scores and save your log-in names and passwords for college-related websites.

Coursework

- ☐ Obtain the College Preparatory "a-g" course list at www.csumentor.edu or www.ucop.edu.
- ☐ Complete a college prep English course.
- ☐ Take mathematics, such as Pre-Algebra.







8TH GRADE

Advising & Record-keeping

■ Begin your High School Planner at www.csumentor.edu/planning/ or at www.californiacolleges.edu.The planner has information on courses and grades required for college admission. Update your High School Planner every semester, and if you decide to apply to a CSU, your course information will automatically transfer to your application—making the application process much easier!

Coursework

- □ Develop a tentative schedule of specific courses for grades 9-12 using the College Preparatory "a-g" course list and a list of CTE (Career Technical Education) course lists for high schools in your area.
- ☐ Take Pre-Algebra or Algebra I or another rigorous math course.
- ☐ Take a language other than English.
- ☐ Find programs to help you succeed in college prep courses on page 13.

Testing

☐ Take the 8th grade ACT Aspire assessment test (formerly ACT Explore and ACT Plan) to help you gauge progress towards college preparedness. Ask your school counselor for information about how to sign up and about getting a fee waiver.

Career Planning

- ☐ See your school counselor about taking a career interest and aptitude assessment.
- ☐ Participate in career awareness activities.



Advising & Record-keeping

- Attend an orientation session at your new school.
- ☐ Meet with your high school counselor.
- ☐ Create a file for keeping track of everything related to education and career: include your grade reports and honors or awards you receive. Keep a record of extracurricular activities like paid employment, school clubs, sports, music, and volunteer work. If you transfer to a new school, get a copy of your school record and keep it in this file. If you update this every semester it will make filling out the college application easy.
- Begin or update your High School Planner at www.csumentor.edu/planning or www.californiacolleges.edu.

Coursework

- ☐ Take the required college preparatory "a-g" coursework including:
- Algebra I or Geometry, college prep English, and a foreign language.
- Elective courses that meet college admission standards: history, English, mathematics, science, visual and performing arts, and a foreign language.
- Aim for As and Bs in all your classes; focus on developing good study habits.
- □ Register for AP (Advanced Placement) and honors courses for 10th grade, if available.
- ☐ Find programs to help you succeed in college prep courses on page 13.

Testing

Optional: Take the 9th grade ACT Aspire assessment test.

Career Planning

- ☐ Participate in career exploration activities.
- ☐ Update your career interest and aptitude assessment (or take one if you have not already).
- ☐ Participate in a community project.





Advising & Record-keeping

- ☐ Talk with your guardian(s) or other supportive adult in your life about your educational choices and review your course load to make sure you are satisfying high school graduation and college entrance requirements.
- ☐ Visit college campuses and attend college fairs.
- ☐ Contact your local ILP (Independent Living Program) to find out about college visits or other planning services they sponsor.
- ☐ Update your High School Planner at www.csumentor.edu/planning or www. californiacolleges.edu.

Coursework

- ☐ Take the required college preparatory "a-g" coursework including Geometry or Algebra II, college prep English and electives.
- ☐ Take part in enrichment programs, summer workshops and camps in subjects like music, science, engineering, writing, filmmaking, and others.
- ☐ Register for AP (Advanced Placement) and honors courses for 11th grade, if available.
- ☐ Find programs to help you succeed in college prep courses on page 13.



If you plan to attend CSU or UC:

- October: Register for the PSAT, a practice exam for the SAT.

 Ask your counselor for a fee waiver code when registering online for the PSAT.
- ☐ Take the 10th grade ACT Aspire assessment test. Ask your school counselor about a fee waiver.


AP (Advanced Placement) students:

March: Register to take the AP exam in the spring. You can earn college credit for AP courses if you score well on the test(s), which may exempt you from taking entry-level classes in college and shorten the time it takes you to finish college. Ask your school counselor about a fee waiver.

Career Planning

- ☐ Participate in career awareness, career exploration and career preparation
- ☐ Find out about career-related and occupational programs at your high school and sign up for those that interest you.
- ☐ Update your career interest and aptitude assessment (or take one if you haven't already).
- ☐ Explore educational requirements of careers that interest you.
- ☐ Participate in a community project.
- ☐ Prepare for and participate in a summer internship.







Advising & Record-keeping

- □ Review the classes you need to take for college admissions with your school counselor, including Algebra II or advanced mathematics and English with emphasis on writing and critical reading.
- ☐ Review your academic record with your school counselor; strengthen any weak or problem areas.
- ☐ Attend financial aid information sessions at your high school, local ILP (Independent Living Program) or local colleges.
- ☐ Attend college fairs and college planning sessions with your guardian or other supportive adult.
- ☐ Use spring break or summer vacation to tour college campuses.

 Have questions prepared in advance and take notes on your visits.
- ☐ Check your transcript at the end of the year to make sure it is correct.
- ☐ Update your High School Planner at www.csumentor.edu/planning or www.californiacolleges.edu.

Coursework

- ☐ Enroll in honors, AP and advanced courses if possible.
- ☐ Select courses for your senior year that strengthen your academic record and ensure that you meet the "a-g" requirements.
- ☐ Register for AP (Advanced Placement) and honors courses for 12th grade, if available.
- ☐ Find programs to help you succeed in college prep courses on page 13.

Applying for Financial Aid

- ☐ Apply for financial aid by completing the FAFSA (Free Application for Federal Student Aid) at www.fafsa.gov by March 2. If you miss the March 2 deadline, you can still apply, but less financial aid may be available. By applying in your junior year you may receive aid for summer bridge programs after you graduate high school.
- ☐ Identify yourself as a foster youth by marking yes on the question asking if you are an "orphan or ward of the court or foster youth" on the FAFSA.



Testing

AP (Advanced Placement) students:

March: Register to take the AP exam in the spring. You can earn college credit for AP courses if you score well on the test(s), which may exempt you from taking entry-level classes in college and shorten the time it takes you to finish college. Ask your counselor about a fee waiver.

If you plan to attend CSU or UC:

☐ Register for the ACT or the SAT two months before the exam. If you take the exam in the spring or summer, you will get the results in time to see if you need to retake it in the fall of 12th grade. Many CSU campuses require you to take the ACT or SAT by October of your senior year. Ask your counselor for a fee waiver code.

CSU EAP (Early Assessment Program):

All 11th graders will participate in the CAASPP (California Assessment of Student Performance and Progress) exam. Included on the CAASPP Individual Student Score Report provided by your high school is an EAP score which provides an indicator of your readiness to take college-level English and math courses before you attend college.

Important: Mark the release button at the end of each exam to ensure that the CSU campus(es) you are applying to receive your EAP results. If you do not mark the release button for each test, you will be required to submit your EAP results to the CSU campus(es) upon request. (NOTE: EAP results are not used for admission.) Visit www.csusuccess.org for more info.

Career Planning

- ☐ Participate in career awareness, career exploration and career preparation activities.
- ☐ Explore careers by taking a summer job or job shadowing in your field of interest.
- ☐ Update your career interest and aptitude assessment (or take one if you haven't already).
- ☐ Explore educational requirements of careers that interest you.
- ☐ Identify educational goals and schools consistent with your career interests.
- Participate in a community project.
- ☐ Prepare for and participate in a summer internship or work experience.



T 12TH GRADE – FALL SEMESTER

Advising & Record-keeping

- □ Review courses with your school counselor to make sure you are meeting high school graduation and entrance requirements for the colleges that interest you.
- ☐ Search for scholarship money using the scholarship search function at www.californiacolleges.edu or other scholarship search sites.
- ☐ Attend ILP workshops, college fairs, college planning sessions, and financial aid information sessions.
- ☐ Visit college campuses that are a good match with your credentials and career interests. Many students who apply to selective colleges select three to five schools to apply to: their "dream" school, their "safety" school, and two to three other choices. For foster youth, applying to up to four UC and four CSU campuses is free.
- ☐ If you plan to attend a California Community College with the intent to transfer to a CSU, visit www.calstate.edu/transfer/ for transfer pathways.
- ☐ Update your High School Planner at www.csumentor.edu/planning or www.californiacolleges.edu.

Coursework

- ☐ Complete all final "a-g" course requirements. Be sure to take an English and math course to keep your skills strong for your first year in college. Advanced math courses such as Trigonometry or Analytic Geometry/Calculus are also recommended.
- ☐ Find programs to help you succeed in college prep courses on page 13.

Testing


If you plan to attend CSU or UC:

- ☐ Early September: Register for the October ACT (American College Test) or SAT (Scholastic Assessment Test).
- ☐ Early November: Register for the December ACT or SAT if you are retaking the exam.

Applying to College

August - September

- ☐ Contact the foster youth liaison at the college of your choice to find out about your eligibility for foster youth and EOPS (Extended Opportunity Programs & Services) or EOP (Educational Opportunity Programs) support and important dates and application procedures. For info, visit www.cacollegepathways. org/find-campus-support-programs.
- ☐ Get an email address for yourself that is strictly for college application information.



If you plan to attend CSU or UC:

- ☐ Start your personal essay for college admission. The essay will be used to complete applications for CSU EOP, UC and scholarships. Get coaching and feedback from your counselors. If you are comfortable doing so, include information about your foster care experience in your essay.
- ☐ Request letters of recommendation be written by November 15 from three individuals who can write strong recommendations for you for your EOP and scholarship applications. (Letters of recommendation are not required for CSU/UC admission.)

October - November

If you plan to attend CSU or UC:

- ☐ Finish your personal essay for your EOP and scholarship applications.
- ☐ Have your high school counselor or other advisor proofread your application, including any essays, before submitting it.
- □ Apply to CSU (www.csumentor.edu) and/or UC (www. universityofcalifornia.edu/admissions). If you regularly updated your High School Planner, your course information will be automatically transferred to your application. Application deadline is November 30, unless otherwise noted. For foster youth, up to four CSU and four UC applications are free.
- Don't forget to press the submit button on your college application and ALWAYS print out copies of applications submitted online.
- ☐ Double check your transcript to make sure all the information is correct.
- ☐ Have your transcripts sent to requesting colleges. Save one copy for yourself.
- □ Apply for on-campus housing ("dorms" or "residence halls") for each college campus that you are applying to and place your name on the waitlist, if needed. As a foster youth, you may have priority access to on-campus housing.
- ☐ Check with your social worker or caregivers about the payments and deposits for college. Some colleges require an upfront deposit for on-campus housing and only accept checks or credit cards. Check for assistance to pay these.
- ☐ Apply for the EOP (Educational Opportunity Program) when you submit your CSU or UC application. Include your letters of recommendation.



★ 12TH GRADE – SPRING SEMESTER

Applying to College

If you plan to attend a community college:

- ☐ Complete the college application at www.cccapply.org. Identify yourself as a foster youth on the application to ensure that you are able to access all benefits for which you are eligible.
- ☐ Contact the foster youth liaison at the college to find out about your eligibility for foster youth and EOPS support programs and important dates and application procedures. Attend any orientations they offer. For info, visit www.cacollegepathways.org/ find-campus-support-programs.
- ☐ Meet with a counselor at the college to create your education plan. If you are enrolled in EOPS or CAFYES, you will receive counseling through those programs. (Bring transcripts and assessment test results to your counseling appointment.)
- ☐ If you plan to transfer to a 4-year college from community college, meet with a counselor early in your enrollment to develop an education plan and map out the appropriate sequence of courses to get you where you want to go. You'll want to ensure that all your coursework units are transferable.
- ☐ Enroll in an orientation course designed to familiarize you with the college and its services, assist you in selecting classes and create your abbreviated SEP (Student Education Plan). See the current Schedule of Classes for available counseling courses.
- ☐ Ask your school counselor to send your final high school transcript to the college you will attend.
- Obtain a letter that verifies that you were in foster care from your social worker and keep it in a safe place. You will need this to qualify for certain benefits available only to foster youth. If you have exited foster care and no longer have a social worker, you can obtain a letter verifying that you were previously in foster care by calling the Foster Care Ombudsman's office at 877-846-1602.

Testing

AP (Advanced Placement) students:

☐ March: Take the AP exam(s). You can earn college credit for AP courses if you score well on the test(s), which may exempt you from taking entry-level classes in college and shorten the time it takes you to finish college. Have the scores sent to the schools where you are applying. Ask your counselor about a fee waiver.

If you plan to attend a community college:

☐ Take any assessment tests required by the school you will attend. Assessments in English or English as a Second Language (ESL) and Mathematics will be used by counselors to help you choose classes. See the college website or current Schedule of Classes for the assessment schedule. At many colleges you must make an appointment at the college assessment center to be assessed. You will be required to show a picture I.D. and your Student I.D. number at the time of the assessment. Your scores on the assessment tests determine if you can enroll directly in college level English and math classes or if you will need to take basic skills classes first. Check the college's website or those of other community colleges for information about how to prepare for these tests.

If you plan to attend CSU:

☐ Register for the CSU required Entry Level Math and/or English Placement Test (unless you are exempt because of test scores), which is required prior to enrollment in the CSU. For more information on the CSU placement tests go to www.csusuccess.org.



↑ 12TH GRADE – SPRING SEMESTER (CONTINUED)

Applying for Financial Aid and Academic Assistance

Financial aid programs have limited funding—the earlier you apply, the more you may receive.

- ☐ Get a FAFSA FSA-ID at https://fsaid.ed.gov/
- ☐ Apply for financial aid by completing the FAFSA (Free Application for Federal Student Aid) at www.fafsa.gov or California Dream Application at www.caldreamact.org by March 2. If you miss the March 2 deadline, you can still apply, but less financial aid is likely to be available. You can start completing the FAFSA as early as October I for the following fall term.
- Identify yourself as a foster youth by marking yes on the question asking if you are an "orphan or ward of the court or foster youth" on the FAFSA.
- ☐ Apply online for the Chafee Grant at www.chafee.csac.ca.gov. Up to \$5,000 in grant funds may be available for eligible foster youth.
- ☐ Check to see that your high school sent your Cal Grant GPA Verification form to the California State Aid Commission (CSAC).
- ☐ Apply for any private scholarships for which you may be eligible.

If you plan to attend a community college:

- Apply for EOPS/CAFYES (CAFYES available at certain colleges only) by contacting the EOPS office at the school to which you are applying for information about application requirements and deadlines.
- ☐ Apply for DSPS (Disabled Student Programs and Services), which provides support if you have a disability, including a learning disability.
- ☐ Determine if the college you will be attending has a foster youth support program and contact the program to determine participation requirements. You can find programs at www. cacollegepathways.org/find-campus-support-programs.

If you plan to attend CSU or UC:

- □ Apply to participate in campus support programs for foster youth like Guardian Scholars and Renaissance Scholars. You can find programs at www.cacollegepathways.org/find-campussupport-programs.
- ☐ Apply for EOP at the same time that you submit your admissions application.



Enrollment and Fees

If you plan to attend a community college:

- Register ASAP: as a current or former foster youth, you may be entitled to register prior to the general registration period. Classes fill up fast, and getting into the classes you want is important to keeping your education plan, as well as your financial aid, on track. Determine in advance if you are eligible and take advantage of this option. You must complete orientation, assessment and an education plan to qualify for priority enrollment. See the website of the school you plan to attend for more information.
- □ Pay enrollment fees and any nominal health and/or student activity fees, due at the time of registration. Check in advance with the Admissions Office for acceptable forms of payment; many can be made online. You may qualify for a waiver of certain fees. Check with the foster youth liaison at the college you plan to attend and make sure you have applied for a BOG fee waiver to have your course enrollment fees waived.

Warning! Dis-enrollment may occur after registration if fees have not been paid within a certain time frame. Check with the college Admissions Office for deadlines.

If you plan to attend CSU or UC:

- ☐ Pay a nonrefundable deposit for freshmen tuition to the college you plan to attend, if required, to hold your spot.
- ☐ Pay any on-campus housing deposits required to secure your housing. As a foster youth, you may be entitled to priority access to on-campus housing.
- ☐ Register ASAP: as a current or former foster youth, you may be entitled to register prior to the general registration period. Classes fill up fast, and getting into the classes you want is important to keeping your education plan, as well as your financial aid, on track. Determine in advance if you are eligible and take advantage of this option.

WHAT ARE THE "a-g" REQUIREMENTS?

The California State University and the University of California require the college preparatory pattern of classes referred to as the "a-g" courses for admission.

a. History / Social Science

Two years, including one year of world history, cultures and historical geography and one year of U.S. history, or one-half year of U.S. history and one-half year of American government or civics.

preparatory English that integrates reading of classic and modern literature, frequent and regular writing, and practice listening and speaking.

- C. Math Three years of collegepreparatory mathematics that include or integrate the topics covered in elementary and advanced algebra and two- and threedimensional geometry.
- **d. Laboratory Science** Two years of laboratory science providing fundamental knowledge in at least two of the three disciplines of biology, chemistry and physics.
- **English)** Two years of the same language other than English or equivalent to the second level of high school instruction.
- **f. Visual and Performing Arts** One year chosen from dance, music, theater or the visual arts.
- **g. College Preparatory Elective** One year chosen from the "a-f" courses beyond those used to satisfy the requirements above, or courses that have been approved solely in the elective area.

Note: More than 4,000 high school career/technical classes are accepted as fulfilling one of the "a-g" course requirements. See "a-g course lists" at www.ucop.edu/agguide or www.gotocsu.com to find out which ones qualify.

RESOURCES FOR FOSTER YOUTH IN MIDDLE AND HIGH SCHOOL

- Advancement Via Individual Determination (AVID): This college prep program helps students succeed in classes they need for college and increases their chances of enrolling in 4-year colleges. Ask your CASA, guardian or other trusted adult to help you speak with your school counselor or foster youth education liaison about AVID. These programs can fill up so ask as early as you can. www.avid.org
- · California CareerZone:

A free web-based career exploration system where students can learn about their career interests. Videos showcase a day in the life of someone in that occupation. www.cacareerzone.com

- Early Academic Outreach Program (EAOP): Each UC campus has an EAOP office to work directly with students at underserved schools to increase the number of students who achieve a college education. www.eaop.org
- Science Achievement
 (MESA): MESA provides
 individualized academic plans, academic
 excellence workshops in math and
 science, study skills training, PSAT
 and SAT preparation, hands-on math
 and science competition, career and
 college exploration, interaction with
 industry representatives, and caregiver
 involvement. www.mesa.ucop.edu

· Mathematics, Engineering,

- **Puente:** Puente programs in high schools and community colleges throughout the state support educationally disadvantaged students to complete college degrees and serve as mentors and leaders to the future generation. This interdisciplinary approach includes writing, counseling and mentoring components. puente.berkeley.edu
- **Upward Bound:** Serves foster youth who are preparing to enter postsecondary education with programs in math, laboratory science, composition, literature, and languages other than English. Ask your CASA, guardian or other trusted adult to help you speak with your school counselor or foster youth education liaison about Upward Bound. These programs can fill up so ask as early as you can.

BENEFITS AND RESOURCES FOR FOSTER YOUTH AT COMMUNITY COLLEGE

- California Community Colleges Board of Governors (BOG) Fee Waiver: Allows low-income students at community colleges to have enrollment fees waived. Contact the college that you will be attending to find out how to apply for the fee waiver; you may be able to apply through www.cccapply.org.
- California Community Colleges Extended Opportunity Programs and Services (EOPS): All California community colleges offer EOPS to enable low-income, educationally disadvantaged students to complete their educational goals. EOPS offers academic counseling, book grants and more. These programs have limited space so it's important to apply as early as possible.
- Campus Support Programs (CSP) for Foster Youth: Many community colleges have support programs specifically for foster youth. Services can include assistance with admissions, financial aid, housing, orientation, advisement, counseling, and tutoring. Visit www. cacollegepathways.org/find-campus-support-programs.
- Cooperating Agencies Foster Youth Educational Support (CAFYES): Students under age 26, who were in foster care on or after their 16th birthday and enrolled in at least 9 units at one of 26 colleges with a CAFYES program, qualify for special assistance including one-on-one support, book vouchers, and additional financial resources. To find out which colleges have programs visit www. cacollegepathways.org/find-campus-support-programs/cafyes/.

- Cooperative Agencies Resources for Education (CARE) and CalWORKs: CARE and CalWORKs programs offer additional assistance to single head-of-household parents who receive public assistance. Students may be eligible to receive grants, child care assistance, job placement assistance, and under certain conditions, post-employment skills training, and instructional services.
- **Disabled Student Programs and Services**(**DSPS**): These programs provide assistance and accommodations for students with physical, mental and/or learning disabilities that facilitate them in achieving their educational goals. They can provide note-taking assistance, special test-taking conditions, interpreters, and assistive technology.
- Foster Youth Success Initiative (FYSI) Liaisons: Every community college has a foster youth liaison designated to assist foster youth in accessing financial aid, scholarships, student services, and resources. Visit www. cacollegepathways.org/find-campus-support-programs/foster-youth-success-initiative-fysi/.
- Physical and Mental Health Services:
 May include physical exams, family planning, pregnancy testing, prescription refills, and counseling for grief or loss, emotional difficulties, worry and anxiety.
- Priority Registration for Foster Youth:
 This benefit makes it much easier to enroll in competitive classes. Getting the right classes at the right time makes a big difference in your ability to earn a degree and continue to receive financial aid. Visit the website of the college you wish to attend for more information.



BENEFITS AND RESOURCES FOR FOSTER YOUTH AT CSU AND UC

- Application Fee Waiver: Foster youth are likely to qualify for a waiver for the \$55 application fee for CSUs and \$70 fee for UCs. You can submit an application fee waiver to up to four campuses.
- Campus Support Programs (CSP) for Foster Youth: Most CSU and UC campuses have programs specifically for foster youth that can include assistance with admissions, financial aid, housing, advisement, counseling, tutoring, mentoring, life skills, and employment and career planning. Visit www.cacollegepathways.org/find-campus-support-programs.
- Educational Opportunity Program (EOP):
 EOP is designed for students who have not been able to realize their educational potential because of their economic or educational backgrounds. The program provides admission and academic assistance and, in many cases, offers financial assistance to eligible students. EOP accepts students who do not meet regular admission criteria, as well as those who qualify for regular admission. Be sure to indicate on the undergraduate application for admission if you are applying through EOP.

- Priority Housing: Former foster youth can receive priority in college housing, and some students can stay on campus year-round including holiday breaks.
- **Priority Registration for Foster Youth:** As a current or former foster youth in California, you receive priority course registration at CSU and most UC campuses. This benefit makes it much easier to enroll in competitive classes. Getting the right classes at the right time makes a big difference in your ability to earn a degree and continue to receive financial aid. Visit the website of the college you wish to attend for more information.



FINANCIAL ASSISTANCE FOR FOSTER YOUTH AT ALL CALIFORNIA COLLEGES

- Federal and State Financial Aid Programs such as the Federal Pell Grant and state CalGrant provide funds that can pay for tuition costs at 4-year institutions and help pay for living expenses. To apply for these programs, you must complete the Free Application for Federal Student Aid (FAFSA) at www.fafsa. gov or the California Dream Act application for undocumented students at www.caldreamact.org. For maximum aid, the FAFSA must be submitted by March 2. Students who miss this deadline can still apply, but less financial aid is likely to be available.
- The California Chafee Grant Program gives up to \$5,000 to eligible former foster youth for college work including career and technical training leading to certificates, diplomas or degrees at California Community Colleges, CSUs, UCs, and other accredited institutions both in and out of California. To qualify, a student must be under age 23 and have been in foster care at some point after the age of 16. Students need to complete a FAFSA and a separate Chafee grant application. Visit www.chafee.csac.ca.gov.

Visit www.ICanAffordCollege.com or talk with the financial aid office at the college that you plan to attend for more information about applying for financial aid.



John Burton Foundation 235 Montgomery Street, Suite 1142 San Francisco, CA 94104

cacollegepathways.org

Phone: (415) 348-0011 info@johnburtonfoundation.org